

# The Genea + Ava Security Integration







Video surveillance meets cloud-based access control in the Genea + Ava integration.

## Connect Video to Access Control

Sync door access events to security video using a simple API key. When an event occurs, video is sent to the dashboard in Access Control.

## Robust Features

Genea Access Control + Ava gives you the security you need from only one dashboard.

-  Map live cameras directly to doors
-  Monitor all streams from one video wall
-  Receive GIFs of access event within Slack
-  Lock and unlock doors from your video player
-  Use the advanced video player for quick playback
-  Use picture-in-picture functionality

## Simple Setup

- ✓ Click the integrations tab within the Genea Access Control dashboard
- ✓ Enter your Ava API Key
- ✓ Customize your video capture settings
- ✓ Map your Ava cameras to your Genea doors

